## The IFSO Global Registry



# Second IFSO Global Registry Report

2016

#### **Prepared by**

Richard Welbourn John Dixon Kelvin Higa Robin Kinsman Johan Ottosson

IFSO & Dendrite Clinical Systems Ltd

Almino Ramos Bart van Wagensveld Peter Walton Rudolf Weiner Natan Zundel

# International Federation for the Surgery of Obesity and Metabolic Disorders (IFSO)



# Second IFSO Global Registry Report

2016

Prepared by

Richard Welbourn John Dixon Kelvin Higa Robin Kinsman Johan Ottosson

**IFSO & Dendrite Clinical Systems Ltd** 

Almino Ramos Bart van Wagensveld Peter Walton Rudolf Weiner Natan Zundel



The International Federation for the Surgery of Obesity and Metabolic Disorders (IFSO) operates the IFSO Global Registry in partnership with Dendrite Clinical Systems Limited. The Society gratefully acknowledges the assistance of Dendrite Clinical Systems for:

- building, maintaining & hosting the data-entry web portals
- data analysis and
- publishing this report

Dendrite Clinical Systems Ltd is registered under the Data Protection Act; Data Protection Act Registration Register Number Z88 55 307

This document is proprietary information that is protected by copyright. All rights reserved. No part of this document may be photocopied, stored in a retrieval system, transmitted in any form or by any means, electronic, mechanical, photocopying, recording or otherwise, without the permission of the publishers and without prior written consent from The International Federation for the Surgery of Obesity and Metabolic Disorders and Dendrite Clinical Systems Limited.

Price: US\$40.00

September 2016 A catalogue record for this book is available from the British Library

ISBN 978-0-9929942-1-1

Published by

Dendrite Clinical Systems Ltd

The Hub, Station Road, Henley-on-Thames,

Oxfordshire RG9 1AY, United Kingdom

phone +44 1491 411 288

fax +44 1491 411 377

e-mail publishing@e-dendrite.com

Printed and bound by

CLINICAL SYSTEMS





#### **Preface**

Bariatric and/or metabolic surgery, has reached a point where the expanding evidence base of high-quality randomized controlled trials and longitudinal studies, such as the Swedish Obese Subjects study, make the case for surgery ever more compelling. However, we are at a crossroads, since the rate of surgery in public health systems is not increasing above a tiny fraction of those patients who fulfil the eligibility criteria.

As surgeons struggle to combat the epidemic of obesity worldwide and improve the lives of our patients with this disease, it is even more important to know on a global scale who we are operating on, why, and what procedures are being undertaken. The more we know, the better we will be able to help our patients, but, not only that, we will understand the global situation, and also the regional situation, and perhaps intervene through our members societies, to improve not only quality-of-care, but also the access of patients to suitable treatment.

After a successful Pilot Project, the IFSO Executive Council took the formal decision to fund a Global Registry in 2014, and this Second Report is the next logical step from the pioneering work of Drs Scopinaro, Buchwald, Angrisani, Weiner and others in their surveys of national society members from within the Federation. It is the next important step in describing and comparing the baseline characteristics and operative outcomes in large numbers of patients as we build up a more and more representative picture of what is happening around the world.

I know, first hand the difficulties and cost of collecting data. That's why we, the IFSO Executive Leadership team, decided to cover the cost of the collection, publication and delivery of such bariatric surgery data collected from around the world. We partnered with one of the leading clinical software companies in the world, who have extensive experience in this kind of process, so as to make it happen in the most professional way possible.

The response from our members and member societies has been pretty good, but lower than our expectations.

We believe that this initiative is an important part of the global response to the obesity epidemic, and we would like to encourage all national societies and individual surgeons to actively participate in the next iteration. We would like to offer our sincere thanks to all those who have submitted their data so far.

Personally, I truly believe that when you see the final product of these endeavours, all of you will not only benefit for this information, but also will want to join this journey towards a truly Global Registry, which will ultimately be to the benefit of our patients.

Finally I want to thank all the members of the Data Registry Committee for all their hard work and offer a special thank you to Richard Welbourn and Peter Walton for their commitment and work throughout this Herculean task.

Natan Zundel

**IFSO President** 



#### **Foreword**

The epidemic of obesity can no longer be ignored. Once perceived as penance for the sins of economically developed countries, it has attacked poorer, less advanced cultures with the same level of aggression.

Obesity is a global disease of unprecedented proportions, insidious in its penetrance, devastating in its consequences; not only through lives lost, but through its global effects on the economy. Through agriculture, domestication of livestock, genetic manipulation and chemical engineering, we have succeeded in replacing starvation with an equally harmful form of malnutrition - obesity.

Treatment of this disease is surprisingly difficult given the obvious, naive answer: eat less, exercise more. Despite evidence for the futility of this dictum and for the effectiveness of our surgical interventions, universal acceptance of surgical treatment has been elusive. Perhaps understandable, as we, ourselves, have incomplete evidence as to the patho-physiology of our interventions or precise long-term outcomes - and even less insight as to which operations will give the best performance in a given patient.

In the United States, as well as other countries, bariatric surgery registries have failed to capture enough data to be of significance. We, as surgeons, suffer from the same lack of insight as our critics - had we universally participated in such programs from the beginning, think how different the landscape would be today. The importance of the contribution made by longitudinal endeavours such as the Swedish Obese Subjects study cannot be over-emphasized. Data derived from Center of Excellence programs will not have the broad, long-range answers to the global questions that plague us. Surgeons will retire, programs will close as new ones emerge, and patients will change insurance or simply move to a new town. It is not feasible to rely upon a single practice to keep track of every patient forever. By contrast it is possible for a health care system to keep track of every patient who has had a bariatric/metabolic procedure and this should be among the highest of priorities.

The IFSO Global Registry is an important step in this direction. Every surgeon who performs a bariatric/metabolic procedure should consider participation a mandatory part of this specialty.

Kelvin Higa

**IFSO President Elect** 



#### Introduction

It is a privilege to present data on baseline obesity-related disease, operation types, operative outcomes and disease status after bariatric surgery in over 140,000 patients accumulated from 31 local and national databases and registries from all over the world. This initiative of IFSO, the first of its kind, could help the bariatric community establish essential benchmark knowledge about the patients we are operating upon, their age and gender distributions, body mass index (BMI) and comorbidity disease burden, as well as track trends in surgery over time. The data are presented not as the standard abstract, introduction, methods, results, discussion and conclusions format of a peer-reviewed publication. Rather, using a small and necessarily far from comprehensive dataset, we present the data as simple tables and graphs using usually 2 variables, one for each axis, plus a dedicated commentary for each. Even though this is a very basic presentation of data, many of the results demonstrate clear and important differences in bariatric practice between countries.

A comprehensive Founding Charter has been set up regarding use and ownership of the accumulated and merged data, and contributors can be assured that we have steered well clear of attempting to make statistical comparisons between different units, and that their submitted data will not be misused. We are also fully aware of the inherent problems of over interpretation and reading too much into the data.

If there are to be further developments and reports for the IFSO Global Registry, attractive aims could also include agreeing and developing models of risk stratification and the setting of international benchmarks for post-operative complications or mortality. The registry could help in these aims by standardizing data collection. As it progresses, the data it contains might also be useful in influencing policy internationally and increasing service provision in countries where there is little or no bariatric surgery. I encourage all key stakeholders in bariatric surgery (especially surgeons, providers and commissioners of care) to embrace this data collection and reporting process at individual clinics and hospitals, and onwards/upwards at both national and international levels. It will require widespread involvement and on-going commitment from all those involved in the care of the bariatric patient to ensure high-quality data can be collected, properly analysed and shared, so that we will be better able to understand shifts in disease patterns, practice and outcomes on a global scale.

Thank you to all those surgeons who have committed their data for inclusion in this second report, your contribution is very much appreciated.

Bariatric surgery has great potential to improve health in a vast number of patients in a cost effective manner; however, it is made available to very few obese people who could benefit from it. Little is known internationally about which patients are being operated on, other than the worldwide survey of bariatric surgery undertaken by Prof. Scopinaro, Prof. Buchwald and more recently by Prof. Angrisani <sup>1,2,3,4,5</sup>. Although we know from their surveys which operations are being performed, we do not yet know basic demographic data on variables such as gender distribution, starting BMI, and prevalence of comorbidities such as type 2 diabetes, hypertension and sleep apnea. Nor do we have any data on surgical outcomes such as survival, length-of-stay or improvement in comorbidities between different populations.

Therefore the aims of this project are to:

- **1.** Establish baseline demographic characteristics for patients operated in different countries either from the respective national registries or individual units in these countries
- 2. Record basic 1-year post-operative data

The data presented are not intended to be a definitive global representation of bariatric surgery, as data from many countries with large volumes of surgery are not yet included. However, the report is the start of a process that shows what can be achieved within the constituent countries of IFSO. For instance, the data could in future be used to estimate inequalities of provision of surgery internationally, and provide benchmarks for access to surgery to those people with specific obesity-related disease such as diabetes.

- 1. Scopinaro N. The IFSO and obesity surgery throughout the world. Obesity Surgery. 1998; 8: 3-8.
- 2. Buchwald H, Williams SE. Bariatric surgery worldwide 2003. Obesity Surgery. 2004; 14: 1157–64.
- 3. Buchwald H, Oien DM. Metabolic/bariatric surgery worldwide 2008. Obesity Surgery. 2009; 19(12): 1605–11.
- 4. Buchwald H, Oien DM. Metabolic / bariatric surgery worldwide 2011. Obesity Surgery. 2013; 23(4): 427–36.
- 5. Angrisani L, Santonicola A, Iovino P, et al. Bariatric surgery worldwide 2013. Obesity Surgery. 2015; 25: 1822-32.



#### **Second IFSO Global Registry Report**

#### **Executive summary**

This is the second comprehensive, international analysis of outcomes from bariatric (obesity) and metabolic surgery, gathered under the auspices of the International Federation for the Surgery of Obesity and Metabolic Disorders (IFSO) in collaboration with Dendrite Clinical Systems.

#### In overview

- 31 countries from 5 continents contributed a total of 141,748 operation records; 54,490 of these records fell in the calendar years 2013-2015
- the number of records submitted ranged from 55 from a single centre to over 47,000 submitted by the national registry from the United Kingdom
- this précis reports on 82,264 gastric bypass operations (58% of all the records submitted), 36,263 sleeve gastrectomy procedures (25.6%), and 13,824 gastric banding operations (9.8%)
- most of the database records fell in the period 2009-2015 (88.5% of the total); 59,490 of operations were dated in the calendar years 2013-2015 (42.0%)

#### The dataset and completeness of data entry

- the simple dataset used for the previous IFSO report was extended slightly to include a total of 40 variables (28 baseline data-items; 12 in the follow-up section)
- overall, 62.4% of the baseline records were >80% complete for operations dated in the calendar years 2013-2015

#### Initial data from 2013-2015

#### **Funding and gender inequality**

- 58.3% of operations were funded by public health services; there was a great deal of variation in the rates of publicly-funded surgery across the contributor countries
- there was also a wide variation in the country-specific gender ratios, ranging from 54.2% female (in Brazil) to 80.3% female (in the Netherlands)

#### **Primary operations and BMI range**

- the patients' average BMI pre-surgery was 44.7 kg m<sup>-2</sup> (inter-quartile range: 39.4-48.8 kg m<sup>-2</sup>); there was a wide variation between different contributor countries, ranging from 36.6 kg m<sup>-2</sup> in Peru to 49.1 kg m<sup>-2</sup> in Ireland
- patients' average age was 42.0 years (inter-quartile range: 33.0-51.0 years)
- the overall proportion of female patients was 73.3% (95% CI: 73.0-73.7%)
- Switzerland (100.0%), Sweden (92.8%) and Mexico (86.7%) reported the highest proportions of gastric bypass surgery; Peru (100.0%), Saudi Arabia (100.0%) and Qatar (100.0%) reported the highest rates of sleeve gastrectomy operations
- 97.8% of all operations were performed laparoscopically
- 88.1% of patients who had a gastric band inserted were discharged within 1 day of their operation; after gastric bypass, 75.4% of patients were discharged within 2 days of surgery; and 86.8% of sleeve gastrectomy patients went home within 3 days of their operation



#### Comorbidities prior to surgery

- 22.0% of patients were on medication for type 2 diabetes (inter-country variation: 7.4-63.2%)
- 31.9% were treated for hypertension (inter-country variation: 15.8-92.7%)
- 17.6% of patients were on medication for depression (inter-country variation: 0.0-46.3%)
- 27.8% of patients required treatment for musculo-skeletal pain (inter-country variation: 0.0-58.9%)
- 18.9% of patients had sleep apnea (inter-country variation: 0.0-63.2%)
- 29.6% of patients had GERD (inter-country variation: 9.1-90.9%)

#### Stratification for operative risk

- the Obesity Surgery Mortality Risk Score (OSMRS) varied widely by country
- Turkey, Ireland and Hong Kong had the highest-risk patient populations (OSMRS groups B & C: 57.9%. 56.9% and 55.1% respectively)
- Peru, the Netherlands and Panama appeared to have the least risk (OSMRS groups B & C: 22.2%, 23.9% and 26.0% respectively)

#### Follow up data for primary surgery carried out in the calendar years 2009-2015

- there were 189,141 valid follow up records
- average percentage excess weight loss was 72.4% one year after surgery
- the corresponding percentage weight loss was 30.4% one year after surgery
- one year after primary surgery 64.7% of those taking medication for type 2 diabetes beforehand were no longer on medication; the proportion of patients no longer treated for diabetes was highly dependant on weight loss achieved
- there were also significant reductions in the rates of treatment for depression, hypertension and musculo-skeletal pain
- rates of confirmed sleep apnea and GERD also fell one year after bariatric surgery

#### Implications for bariatric surgery

- a simple dataset and the willingness of many centres in different countries to contribute can lead to a large body of pooled and merged data
- this second report quantifies the gender inequality evident worldwide and also shows inequality of access to surgery in many countries
- on the scale of a large international collaboration, the data on improvement in diabetes demonstrate the profound treatment effect that bariatric surgery has on this disease
- therefore, this initiative may be useful in advancing the status and acceptability of bariatric surgery worldwide and suggests many international research projects that could be undertaken



## Contents

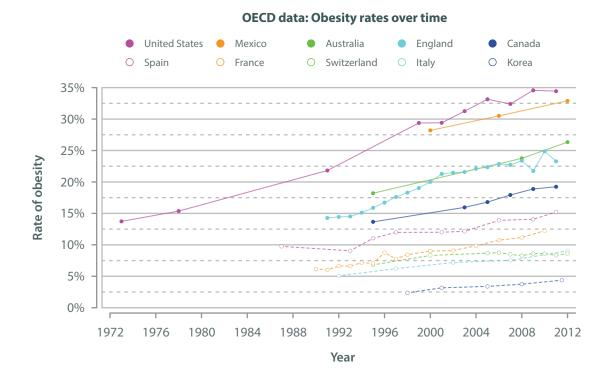
Preface	3
Foreword	4
Introduction	5
Second IFSO Global Registry Report	
Executive summary	6
In overview	6
The dataset and completeness of data entry	6
Initial data from 2013-2015	6
Funding and gender inequality	6
Primary operations and BMI range  Comorbidities prior to surgery	6 7
Stratification for operative risk	7
Follow up data for primary surgery carried out in the calendar years 2009-2015	7
Implications for bariatric surgery	7
WHO data	9
Global prevalence of obesity	10
Contributors	14
Mechanics	16
Data completeness	18
Submissions	20
Body Mass Index prior to surgery	22
Demographics	24
Comorbidity	25
Type 2 diabetes	25
Hypertension	26
Other comorbidities	27
Obesity Surgery Mortality Risk Score	28
Surgery	30
Type of surgery	30
Operative approach	33
Outcomes	34
Post-operative stay	34
One-year weight loss	36
Effect of surgery on obesity-related disease	38
Contributor hospitals	40
Database form	46



#### **WHO** data

The chart below shows the inexorable increase in obesity rate among the OECD countries. Baseline prevalence of obesity varies greatly with global region, but the trends are the same. Unfortunately obesity prevalence tells only part of the story as a doubling of the obesity rate in a country typically generates a 3-fold increase in the prevalence of a BMI >35 kg m<sup>-2</sup>, a 5 fold increase of a BMI >40 kg m<sup>-2</sup>, and a 9-10 fold increase in individuals with a BMI >50 kg m<sup>-2</sup>. Of course, these trends are not restricted to developed countries, but are universal as indicated in the recent NCD (non-communicable diseases) collaborative data from 200 countries following 19.2 million participants <sup>2</sup>. The data indicate a global exponential increase in the numbers of people with obesity, and severe obesity especially in women, between 1975 & 2014. Sadly there is no hint that trends are changing. This continuing epidemic is driving an extraordinary increase in the rates obesity-related complications such as type 2 diabetes, cardiovascular disease and specific cancers.

Bariatric-metabolic surgery is one of few highly effective tools to manage this growing burden of chronic disease. However, there are major ethnic and regional differences in the pattern of obesity related complications and the BMI that generates the risk of these. There may also regional differences in the choice of surgery resulting from cultural acceptability, team skills and resources available, ethnic differences in the response to specific surgical procedures, and regional risks of specific GI malignancies.



A key element in the delivery of care to those in need and most likely to benefit will be an understanding of surgical risk-to-benefit throughout the life-cycle, and the influence of obesity-related complications on this analysis. This will assist in clarifying individual patient selection, but also guide the issue of surgical eligibility *versus* recommendation. Limited resources, an overwhelming need, and the preponderance of whole of community delivery of health services in developed countries will drive a priority for surgical recommendation rather than eligibility.

To address these national and regional issues it is important to pool our resources and understand the delivery of bariatric-metabolic surgery on a global basis. The IFSO international registry provides a vital component in monitoring the response to this epidemic.

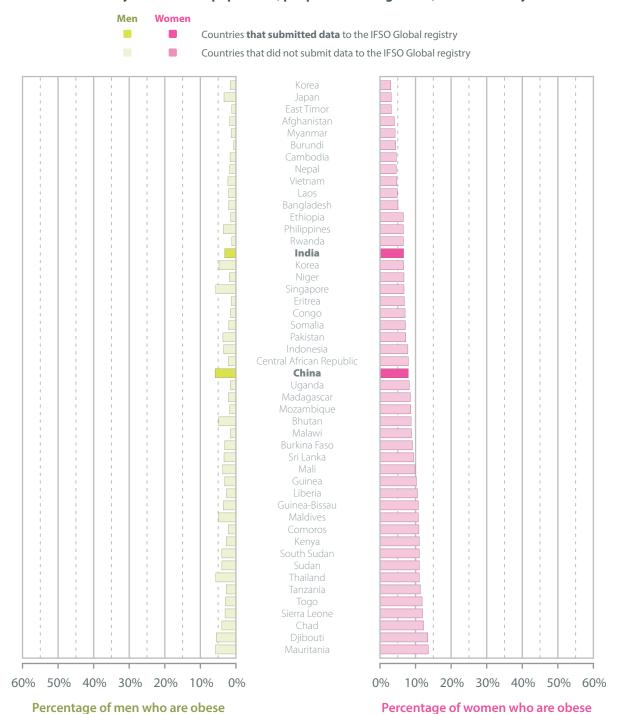
- 1. Sturm R. Increases in clinically severe obesity in the United States, 1986-2000. *Archives of Internal Medicine*. 2003; **163(18)**: 2146-8.
- Collaboration NCDRF. Trends in adult body-mass index in 200 countries from 1975 to 2014: a pooled analysis of 1698 population-based measurement studies with 19.2 million participants. *Lancet*. 2016; 387(10026): 1377-96.



#### Global prevalence of obesity

The next four graphs show the latest data available for the prevalence of obesity (defined as body mass index of ≥30 kg m<sup>-2</sup>) by gender from the World Health Organisation (apps.who.int/gho/data/node.main.A900A?lang=en). Together with the graph on the previous page they illustrate the severity of the problem affecting all, especially the more developed, countries.

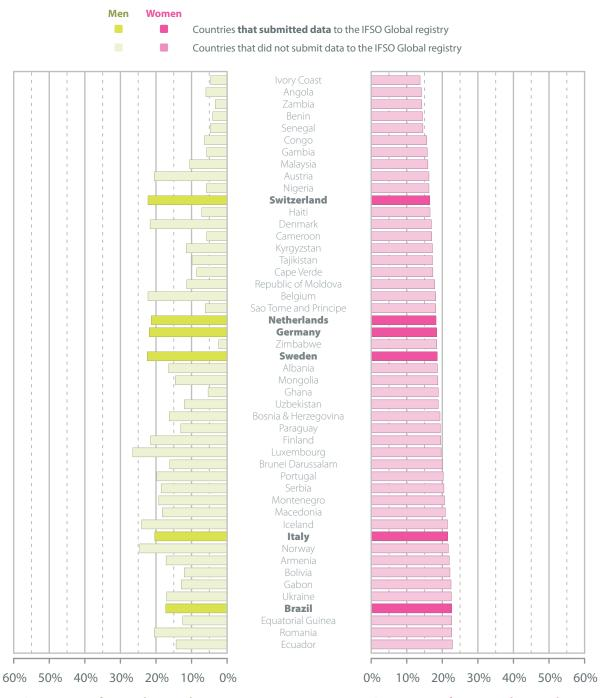
Here we see the countries with the lowest prevalence of obesity. However, two contributors to the registry, China and India, have the greatest burden of type 2 diabetes globally with approximately 100 million and 70 million people respectively. The difference in the prevalence between men and women is clear and consistent throughout these countries that currently exhibit the lowest levels of obesity.





Countries represented on this page are from a range of regions. It is easy to recognise the European countries as it is in these countries that the prevalence of obesity in men is similar to or even exceeds that in the female population.

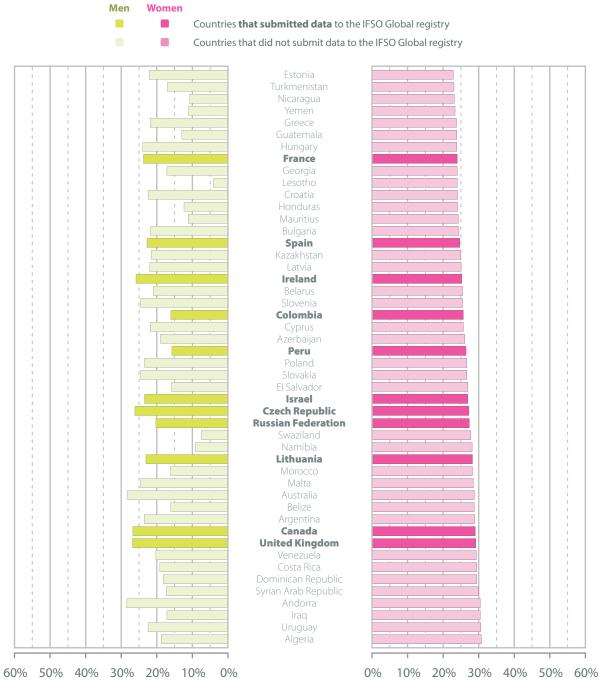
There are many developed countries contributing to the registry in this group of countries. It is noticeable that the gender divide in obesity prevalence is greatest in the sub-Saharan African nations.



Percentage of men who are obese

Percentage of women who are obese



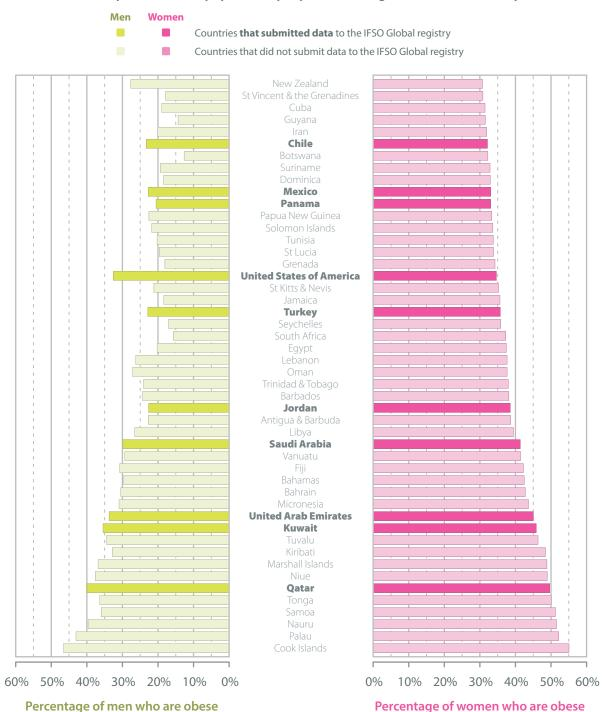


Percentage of men who are obese

Percentage of women who are obese



The countries represented here are those with the highest prevalence of obesity globally. Regions are very distinct and include the Pacific Islands, the Middle East, the United States, Mexico, Caribbean Islands, and parts of Central and South Americas.



13



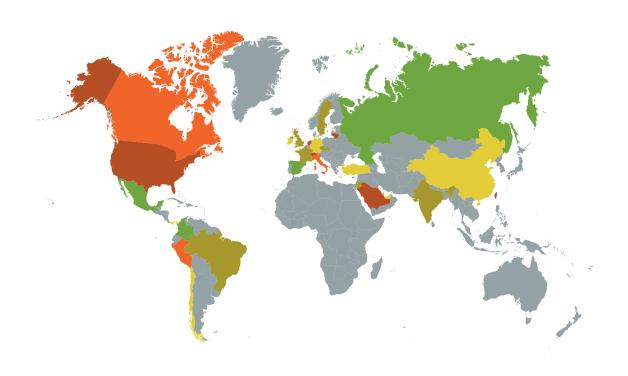
#### **Contributors**

Following the success of the initial IFSO Pilot Global Registry (which reported results at the IFSO meeting in Montreal in 2014), Dr Natan Zundel, the President of IFSO, extended a personal invitation to every IFSO member country National President to encourage their Society to join the registry. Just over 50% of the invited countries were willing and able to contribute data. In addition, two national Society Presidents indicated that while they could not submit this year, they would be prepared to do so in future years.

New national registries joining the project included India, Israel, the Netherlands and Turkey. In some countries only one or two individual bariatric surgery centres were able to supply data, usually because no national registry yet exists. This does mean that the data supplied may well **not** be representative of practice across those countries and hence the resulting analyses must be viewed with caution.

The map below is only intended to give an impression of the geographic spread of the contributors to the IFSO Global Registry. It does show that the data for this project have come from a widespread and diverse group of countries. Some of these contributor countries have data coming from a single centre, whereas others have sent data from their National Registry, covering up to 100% of bariatric surgery in that particular country.

The countries in grey have not provided any data to the IFSO Global Registry as yet.



The table spread across these two pages shows exactly which countries, in which continental region, successfully submitted data either as national registries or as individual contributors. A full list of the contributors on a named hospital basis, by country, is available in the Appendix on pages 40 to 45.

#### Contributors to the IFSO Global Registry

			Operations	Data source
	*	Canada	2,143	Single centre
N America		Mexico	1,633	Multi-centre
N America	* *	Panama	80	Single centre
		United States	3,706	Single centre



## Contributors to the IFSO Global Registry

		3 ,		
			Operations	Data source
		Brazil	1,185	Single centre
C. B	*	Chile	8,171	Multi-centre
S America		Colombia	55	Multi-centre
		Peru	358	Single centre
		Czech Republic	1,319	Single centre
		France	216	Single centre
		Germany	472	Single centre
		Ireland	375	Single centre
		Italy	2,398	Single centre
		Lithuania	67	Single centre
Europe		Netherlands	6,742	National Registry
		Russia	2,343	National Registry
		Spain	656	Single centre
		Sweden	34,244	National Registry
	+	Switzerland	2,029	Single centre
	C*	Turkey	906	New National Registry
		United Kingdom	47,064	National Registry
	❖	Israel	8,996	National Registry
	*	Jordan	280	Single centre
Middle East		Kuwait	1,000	Single centre
viidale East		Qatar	100	Single centre
	Jænn ——	Saudi Arabia	4,167	Single centre
		United Arab Emirates	1,052	Single centre
	*:	China	726	Single centre
Asia	*	Hong Kong	608	Multi-centre
ASId	•	India	2,888	<b>New National Registry</b>
	*	Taiwan	6,769	Multi-centre



#### **Mechanics**

New contributor invitees were sent an IFSO Global Registry Charter document that outlined and explained:

- aims of the Dendrite / IFSO Global Registry Project
- data protection
- access
- data ownership
- publication and other use of the data
- principles of operation: roles and responsibilities
- data validation
- supervising authorities

Once each invitee had returned their signed Charter document, for those that had the capability to upload data electronically, each was then sent a unique contributor *submit* identifier code, a username and password to access the dedicated Dendrite / IFSO *Upload-My Data* portal, and four key documents:

- 1. **The Database Form**: to provide a quick overview of the central database design. This is available in the Appendix in this report on pages 46 to 48.
- **2. The File Specification Document**: that provides a detailed specification of the file format output required for submitting / uploading electronic data files.
- **3. The Data Dictionary**: detailing the data definitions of the database answer options.
- **4. The User Manual**: to explain how the Upload-My-Data software can be used.

All these documents are available on-line at:

#### rs2.e-dendrite.com/CSP/PUBLIC/DocPublic/UploadMyData/IFSO2/ifso2.csp

For those centres without a local database, Dendrite constructed and provided an on-line database system accessible over the Internet. This portal enables surgeons / data managers to enter cases (with anonymised patient identifiers) using a simple on-line data form with just 4 pages of questions, that typically takes just 3-4 minutes to complete *per* patient record.

The Dendrite *Upload-My-Data* software platform is a proven interface, designed to enable a community of surgeons or physicians to create a national or international database; even if there are different database systems at the local level, the data from each can be integrated into the central, merged registry. This platform has been successfully utilised in a number of other national and international registries (*e.g.*, for cardiac surgery, thoracic surgery) and has been specifically tailored for the IFSO project to enable both individual centres and national registries to submit data in batches on-line.

The software has been designed to walk the user through a series of simple steps using a menu structure and on-screen instructions from an initial Welcome Page through a series of file and data validation checks to a final *Data Commit* page and a Summary Screen that provides a brief *précis* of the data received in the central IFSO Global Registry following each upload.

The diagram opposite illustrates the fact that most countries (and all national databases) were successfully able to upload data electronically through this Upload-My-Data web portal.

By combining the data from the Upload-My-Data area with the data submitted on-line case-by-case, through the Direct-Data-Entry module, it was then possible to run the analyses on data gathered from 31 countries as illustrated in this report.

The next step is to create and publish some dynamic on-line analyses so that these can be accessed anywhere in the world where there is an Internet connection. The design and publication work for this task is on-going.







#### **Data completeness**

Mandatory questions (required to create an entry on the database) were:

- the patient's date-of-birth or age in years
- the patient's gender
- the patient's height

- date-of-operation
- operative approach
- type of operation

This table shows the completeness of data submitted in the required electronic format for inclusion in the report. There was wide variation; this could either be due to the specific data-point not being included in the patient record that was uploaded to the Global Registry, or the data were left out of initial entry into the local database. Some apparently missing data reported here may represent a simple incompatibility between the local database and the central IFSO registry, rather than representing a complete absence of information at the local level. For

Non-mandatory data in the IFSO Global Registry

							Con	tribut	or co	untr	у					
	Brazil	Canada	Chile	China	Colombia	Czech Republic	France	Germany	Hong Kong	India	Ireland	Israel	Italy	Jordan	Kuwait	Lithuania
Basic patient details	5															
Initial weight	$\triangle$	_		$\triangle$		$\triangle$		$\triangle$		$\triangle$		$\triangle$				
Funding	$\nabla$			$\triangle$	$\triangle$		$\triangle$			$\triangle$						
Comorbidities																
Type 2 diabetes	_	<b>•</b>	<b>A</b>	<b>•</b>		<b>V</b>	Δ	<b>A</b>	<b>A</b>	Δ	Δ	<b>V</b>	<b>V</b>	<b>A</b>	_	
Hypertension	$\blacksquare$					$\blacksquare$	$\triangle$			$\triangle$	$\triangle$				$\blacksquare$	
Depression	$\blacksquare$					$\blacksquare$	$\triangle$			$\triangle$	$\triangle$				_	
DVT risk	$\blacksquare$	•			$\triangle$	$\blacksquare$	$\triangle$				$\triangle$					
Musculo-skeletal pain	lacksquare	_			$\triangle$	$\blacksquare$	$\triangle$		$\triangle$		$\triangle$					
Sleep apnea		•					$\triangle$		$\triangle$	$\triangle$	$\triangle$					
GERD		•					$\blacksquare$	•			$\triangle$			$\blacksquare$		
Surgery																
Weight at surgery	Δ	_	Δ	Δ		<b>V</b>	Δ	Δ	<b>A</b>	Δ	<b>•</b>	Δ	<b>V</b>	<b>A</b>	_	
Previous surgery		_	$\triangle$			$\blacksquare$							$\blacksquare$			
Outcomes																
Leak	_	_	<b>A</b>	_	Δ	_	Δ	<b>A</b>	<b>A</b>	•	_	_	_	_	<b>V</b>	<b>A</b>
Bleed	$\blacksquare$	$\blacksquare$		$\blacksquare$	$\triangle$	$\blacksquare$	$\triangle$				_			$\blacksquare$	$\blacksquare$	
Obstruction	$\blacksquare$	$\blacksquare$		$\blacksquare$	$\triangle$	$\blacksquare$	$\triangle$							$\blacksquare$	_	
Reoperation	$\blacksquare$	_	$\blacksquare$	$\blacksquare$	$\triangle$	$\blacksquare$	$\blacksquare$							$\blacksquare$		
Status at discharge	$\blacksquare$	$\nabla$		$\triangle$	$\triangle$	$\blacksquare$	$\triangle$		$\triangle$				$\blacksquare$			
Date of discharge	$\nabla$	•	$\triangle$		•	•	$\triangle$	•	$\triangle$		$\triangle$	•	•	$\triangle$		
Key (complete data)		100.0	%	$\triangle$	90.0-9	9.9%	•	10.0-8	39.9%	$\nabla$	0.1%-	10.0%		•	0.00%	)



example, the National Bariatric Surgery Registry in the United Kingdom does record operative complications, but not in a suitable format to map into the IFSO Global Registry. In some countries data were missing or unavailable for the purposes of this report in over 90% patients. Missing patient records, incomplete data entry and erroneous entries are major concerns, and act as impediments to meaningful and accurate reporting of outcomes. Some countries may have dedicated administrative staff who are able to check every record; however, it is unlikely that this is the case in perhaps the majority of countries submitting data here. The quality of data might be expected to improve in future, but it is important to state that the purpose of this second report is not to provide benchmarks nor quality control; rather, it is intended to demonstrate that data can be submitted successfully to a central registry and useful basic analyses can be performed. It is remarkable that so many of the data fields are shared between different registries and are over 90% complete (the solid green triangles in the table). The term musculo-skeletal pain was chosen as a generic term for all related conditions, so as to be inclusive, and collect as much data as possible on this comorbidity. Confirmed sleep apnea includes only patients on therapy. The full question titles and corresponding response-options are documented in the Appendix at the end of this report.

Non-mandatory data in the IFSO Global Registry

						C	ontri	butor	coun	try					
	Mexico	Netherlands	Panama	Peru	Qatar	Russia	Saudi Arabia	Spain	Sweden	Switzerland	Taiwan	Turkey	United Arab Emirates	United Kingdom	United States
Basic patient details	5														
Initial weight		$\triangle$		$\triangle$										$\triangle$	
Funding				$\triangle$					$\nabla$			$\triangle$		$\triangle$	
Comorbidities															
Type 2 diabetes		Δ		Δ						_	$\triangle$	$\triangle$		$\triangle$	
Hypertension				$\triangle$							$\triangle$	$\triangle$		$\triangle$	
Depression		$\triangle$		$\triangle$								$\triangle$			•
DVT risk		$\triangle$		$\triangle$	$\blacksquare$		$\blacksquare$					$\triangle$			
Musculo-skeletal pain		$\triangle$		$\triangle$	$\blacksquare$		$\blacksquare$		$\blacksquare$						•
Sleep apnea		$\triangle$		$\triangle$						$\triangle$	$\triangle$	$\triangle$		$\triangle$	
GERD				$\blacksquare$						$\triangle$	•	$\triangle$	<b>V</b>		
Surgery															
Weight at surgery	Δ	$\nabla$	<b>A</b>	Δ	<b>A</b>	<b>A</b>	<b>A</b>	Δ	Δ	<b>A</b>	Δ	Δ	Δ	<b>•</b>	
Previous surgery															
Outcomes															
Leak		Δ		Δ				<b>A</b>	Δ		_	_		_	
Bleed		$\triangle$		$\triangle$					$\triangle$		$\blacksquare$			_	
Obstruction		$\triangle$		$\triangle$					$\triangle$		$\blacksquare$			_	
Reoperation		$\triangle$		_				$\blacksquare$	$\blacksquare$	$\triangle$	$\blacksquare$	_	$\blacksquare$	_	
Status at discharge		$\nabla$		$\triangle$					$\triangle$			$\triangle$		$\triangle$	
Date of discharge	$\triangle$	•	$\triangle$	$\triangle$	$\triangle$			$\triangle$	$\triangle$		$\triangle$	$\triangle$	•	$\triangle$	
Key (complete data)		100.09	%	$\triangle$	90.0-9	9.9%	•	10.0-8	9.9%	$\nabla$	0.1%-	10.0%		•	0.0%



#### **Submissions**

In this Second IFSO Global Registry Report 2016 data from over 140,000 patient records were submitted from 31 countries. The numbers submitted range from exports of data from existing national registries (e.g., Sweden and the United Kingdom) to individual units in other countries that might not be fully representative of overall existing practice in those countries.

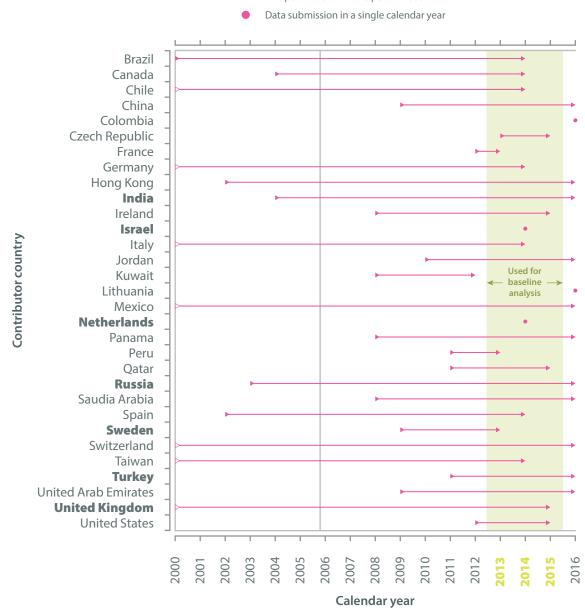
However, this is the first time that data have been combined from so many countries. Thus, this is the start of an iterative process as data potentially accumulate over time. In future we hope to add data from more countries and describe accurately the demographics and prevalence of baseline obesity-related disease between different populations having bariatric surgery.

Clearly the data presented are also a snap-shot of surgery in many of the countries and are not the total volume of surgery performed. The data in the rest of the report are from the 3 calendar years 2013-15, so as to present the most recent information, indicated by the green column in the chart below.

## IFSO Global Registry: Scope of data submitted; excepting years with one operation record submitted

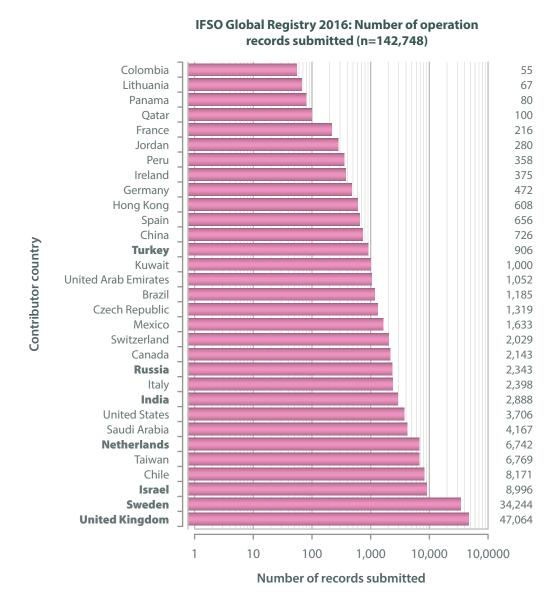


All operations fall in the period 2000-2016





The data below show the number of operations *per* contributing country in a logarithmic scale. Until we have more complete data for the total number of operations it is not possible to know how representative the data are for each country, especially for those countries submitting only a few patient records to the current report.



Please note that the emboldened country labels in charts represent the data that have been submitted from a National Registry.

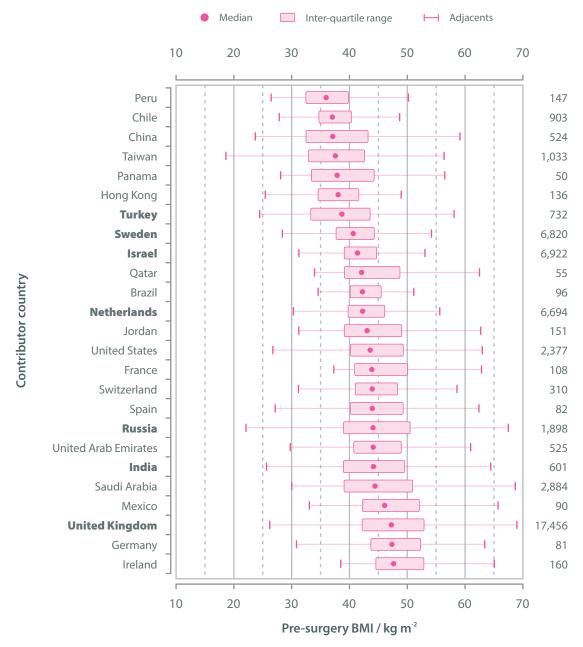


#### **Body Mass Index prior to surgery**

The graph below shows that there is a wide variation in the initial BMI of patients having bariatric surgery in different countries. Germany, the United Kingdom and Ireland have the highest reported BMIs. As increasing BMI is generally associated with a greatest risk of operative complications and mortality, the graph clearly implies that there needs to be caution applied when comparing complication rates between series of patients from different countries. We do not attempt to make these analyses.

We have not sub-divided the pre-operative BMI by funding mechanism. Subsequent analyses would show if there are differences internationally between patients funded by public health or insurance based systems, compared to patients paying for surgery privately.

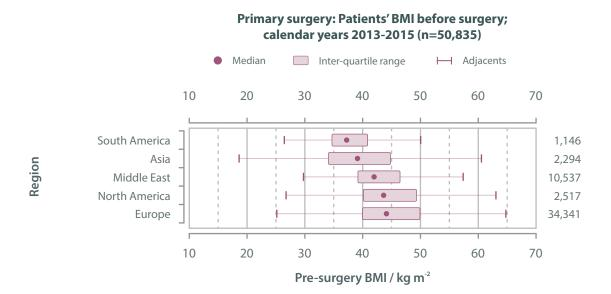
## Primary surgery: Patients' BMI before surgery; calendar years 2013-2015 (n=50,835)





The data illustrate the differences in BMI before surgery in different continents. Although the inter-quartile ranges all overlap, South American patients appear to be less obese than European patients.

The data can be compared to the graph on page 24 showing the age at surgery in different countries.



This comparison graph of pre-operative BMI in 3 countries shows clearly the variation in populations being operated upon in different healthcare systems.

Primary surgery: Example BMI distributions for three selected contributor

#### countries; calendar years 2013-2015 United Kingdom (n=17,456) Taiwan (n=1,033) Israel (n=6,922) 45% 40% Percentage of patients 35% 30% 25% 20% 15% 10% 5% 0% <30.0 30.0-34.9 35.0-39.9 40.0-44.9 45.0-49.9 50.0-54.9 55.0-59.9 >59.9 Initial body mass index / kg m<sup>-2</sup>



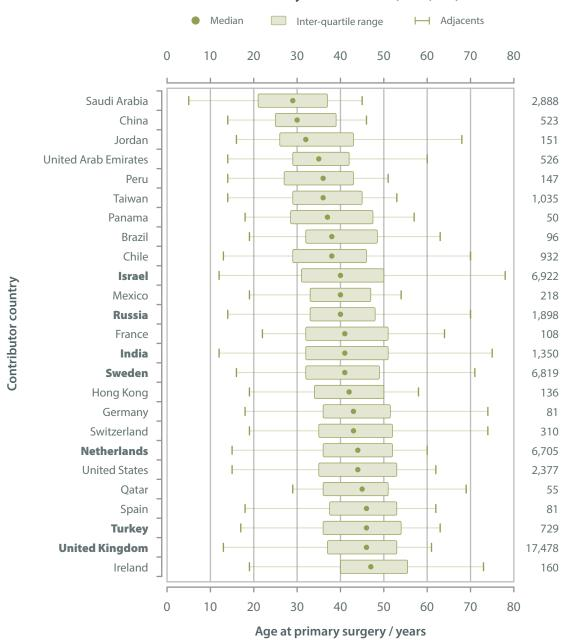
#### **Demographics**

The graph on this page shows the median age of patients at baseline for each of the contributing countries. The patients from Saudi Arabia have the lowest age at surgery, but the centre that submitted these data specialises in child & adolescent surgery, and so the age distribution data is unlikely be fully representative for this country.

**Primary surgery in the calendar years 2013-2015:** statistics in basic demographic data; all contributor countries are included

		Average (95% CI)	Median (IQR)
Pre-operative	Age / years	42.0 (41.9-42.1)	42.0 (33.0-51.0)
demographics	Gender / % female	73.3 (73.0-73.7)	

## Primary surgery: Patients' age at the time of surgery; calendar years 2013-2015 (n=51,775)





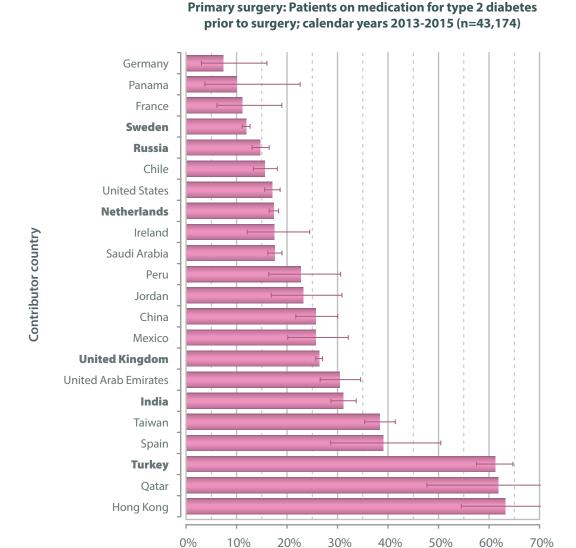
#### Comorbidity

#### Type 2 diabetes

Type 2 diabetes mellitus is the obesity-related disease that has attracted most attention in bariatric surgery due to the demonstrable improvement in diabetes control with surgery, and data suggesting that surgery is cost-effective. In publicly-funded healthcare systems, it may be that patients are being referred for surgery for these reasons, hence forming a substantial proportion of operated patients. This information constitutes basic demographic data as the bariatric community seeks to increase the provision of surgery for the increasing population with this comorbidity.

Interestingly China, India and Hong Kong have some of the largest proportions of diabetic patients, possibly relating to the greater susceptibility of Asian people to developing diabetes at lower BMI levels. The data need to be interpreted in the context of diabetes risk with ethnicity. It may also be that the diabetes story has been taken up as a driver for surgery in these countries, contrasting with some other countries where the proportion of patients with diabetes having surgery is much lower. This area of inequality of access to bariatric surgery is ripe for research.

New international guidelines state that bariatric surgery should be a recommended treatment for type 2 diabetes in patients with BMI of 40 kg  $m^2$  or more.



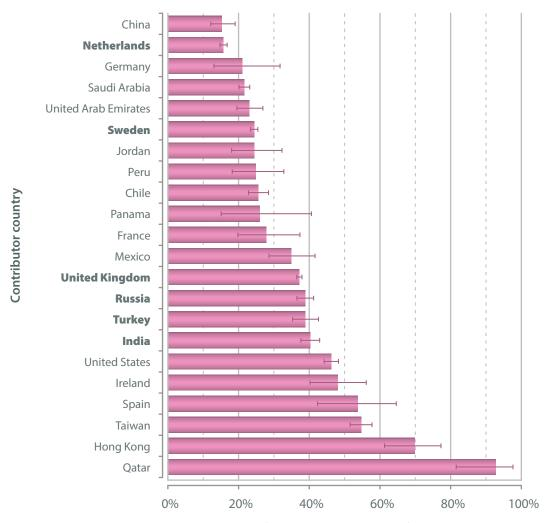
Percentage of patients on medication for type 2 diabetes



#### Hypertension

Again, there is widespread variation in the prevalence of hypertension between the different countries, with Taiwan, Hong Kong and Qatar having the highest rates. In some countries hypertension is associated with diabetes as part of the Metabolic Syndrome. However, there is also strong ethnic propensity to one or the other condition. As hypertension is associated with central obesity, it would also be expected that this is a predictor of operative risk (more difficult laparoscopic surgery), and thus it is one of the factors included in the Obesity Surgery Mortality Risk Score (OSMRS) shown in the following section. Recording of the presence of hypertension is therefore needed as a prerequisite for comparing mortality between different series. The wide variation in the reported rates of hypertension between countries might indicate a need for standardization in the recording of blood pressure between different countries and surgical centres. This would be the key towards achieving accurate reporting and must also be a priority for international research in bariatric surgery in this area.

## Primary surgery: Patients on medication for hypertension prior to surgery; calendar years 2013-2015 (n=41,587)



Percentage of patients on medication for hypertension



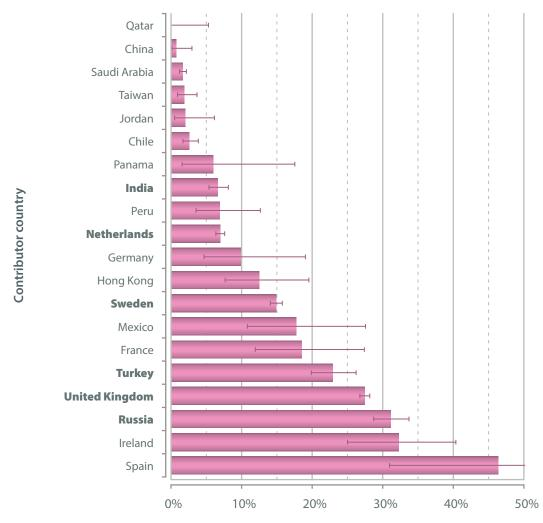
#### Other comorbidities

The table below show that the recorded rates of clinical depression, dyslipidemia, musculo-skeletal pain, sleep apnea and gastro-esophageal reflux disease in bariatric patients. Current data do not allow us to comment further on the different rates of treatment for depression in those having bariatric surgery in different countries.

Primary surgery in the calendar years 2013-2015: rates of other comorbidities pre-operatively

		Cor	norbidity preser	nt
	No	Yes	Unspecified	Rate (95% CI)
Depression	31,324	6,677	13,819	17.6% (17.2-18.0%)
Dyslipidemia	24,332	6,838	20,650	21.9% (21.5-22.4%)
Musculo-skeletal pain	20,614	7,957	23,249	27.8% (27.3-28.4%)
Dyslipidemia  Musculo-skeletal pain  Confirmed sleep apnea	34,958	8,130	8,732	18.9% (18.5-19.2%)
GERD	21,265	8,923	21,632	29.6% (29.0-30.1%)

## Primary surgery: Patients on medication for depression prior to surgery; calendar years 2013-2015 (n=76,002)



Percentage of patients on medication for depression



#### **Obesity Surgery Mortality Risk Score**

The OSMRS (Obesity Surgery Mortality Risk Score) stratifies patients undergoing bariatric surgery into three categories depending on how many of the following risk factors they possess (each risk factor scores one point):

- male gender
- age ≥45 years at the time of surgery
- BMI >50 kg m<sup>-2</sup>
- hypertension
- risk factors for deep vein thrombosis / pulmonary embolism

**Primary surgery in the calendar years 2013-2015:** Obesity Surgery Mortality Risk Score; excludes those countries where all database entries have one or more data-items required by the OSMRS missing

				OSMRS grou	цр	
		<b>A</b> (0-1)	B (2-3)	<b>C</b> (4-5)	Unspecified	All
	Brazil	0	0	0	96	96
	Chile	574	205	3	150	932
	China	89	46	2	390	527
	France	68	34	6	0	108
	Germany	51	28	2	0	81
	Hong Kong	61	74	1	0	136
	India	25	12	3	1,310	1,350
	Ireland	69	84	7	0	160
	Israel	0	0	0	6,922	6,922
	Jordan	96	40	15	0	151
ίζ	Mexico	43	42	5	128	218
Žun	Netherlands	3,701	1,135	25	1,846	6,707
Contributor country	Panama	37	13	0	0	50
ontc	Peru	112	31	1	3	147
ıtı:	Qatar	0	0	0	55	55
Ö	Russia	707	494	56	641	1,898
	Saudi Arabia	0	0	0	2,888	2,888
	Spain	20	18	3	41	82
	Sweden	4,916	1,849	52	3	6,820
	Switzerland	0	0	0	310	310
	Taiwan	309	160	2	564	1,035
	Turkey	295	372	34	31	732
	United Arab Emirates	0	0	0	526	526
	United Kingdom	7,670	7,381	1,188	1,273	17,512
	United States	1,226	1,085	66	0	2,377
	All	20,069	13,103	1,471	17,177	51,820

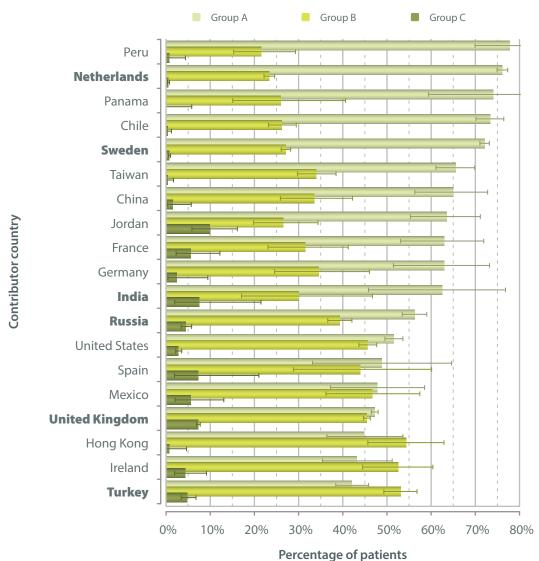
<sup>1.</sup> DeMaria EJ, Portenier D, Wolfe L. Obesity surgery mortality risk score: proposal for a clinically useful score to predict mortality risk in patients undergoing gastric bypass. *Surgery for Obesity and Related Diseases*. 2007; **3(2)**: 134-140.



The patient is given one point for each of the OSMRS risk factors and a cumulative score determined, giving a total score in the range zero to five; this score is grouped into one of three categories:

- group A: score 0-1 (low risk)
- group B: score 2-3 (moderate risk)
- group C: score 4-5 (high risk)





The comparison of operative risk and mortality between different series and different countries is problematic unless there is a way of stratifying for pre-operative risk. This may be relevant in the situation where systematic reviews and meta-analyses are undertaken when the baseline data are not comparable. The data in the graph show that there is, again, wide variation in OSMRS, an accepted risk-assessment tool, between different countries. As the IFSO Registry continues to gather data it may become representative of the whole operated population, and therefore will provide a benchmark for risk stratification in assessing outcomes. This graphical representation of operative risk also provides important baseline information for prioritisation of which patients should receive treatment in different countries.



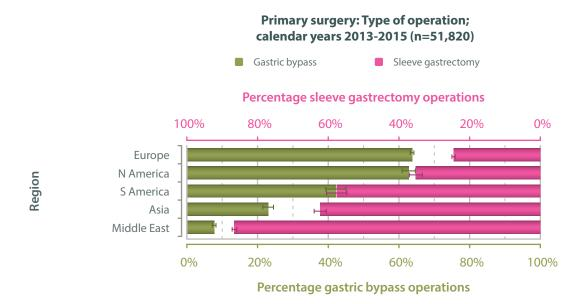
#### Surgery

#### Type of surgery

These data can be compared directly to those produced by Angrisani <sup>1</sup>, where gastric bypass was the most prevalent operation in 2011-2013, with sleeve gastrectomy rapidly increasing and gastric banding decreasing in prevalence.

Primary surgery in the calendar years 2013-2015: operation

		Count	Percentage
	Gastric band	2,865	5.5%
	Gastric bypass	25,594	49.4%
ے	Sleeve gastrectomy	21,079	40.7%
Operation	Bilio-pancreatic diversion	21	0.0%
per	Duodenal switch	29	0.1%
0	Duodenal switch with sleeve	305	0.6%
	Other	1,927	3.7%
	All	51,820	

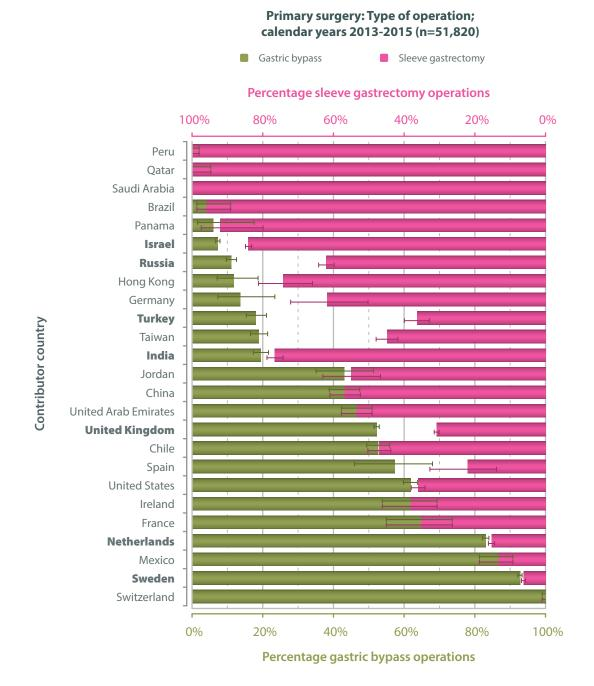


<sup>1.</sup> Angrisani L, Santonicola A, Iovino P, Formisano G, Buchwald H, Scopinaro N. Bariatric Surgery Worldwide 2013. *Obesity Surgery*. 2015; **25**: 1822-1832.



It is interesting to note that almost all the operations in Peru, Qatar & Saudi Arabia are sleeve gastrectomies, while in Sweden almost all are gastric bypasses. The reasons for these differences in practice are not known. It could be that countries newer to bariatric surgery have taken up sleeve gastrectomy, while countries with a longer history of bariatric surgery continue with the gastric bypass. All other procedures such as gastric banding, single anastomosis gastric bypass, bilio-pancreatic diversion and duodenal switch are represented by the blank spaces between bypass and sleeve.

The white space in between the two sets of bars for each country represents the proportion of other kinds of bariatric surgery, such as gastric banding.





The following chart shows the change in rates of gastric bypass surgery over time for each region. Most of the chart uses data from only those contributors that submitted records across the entire period 2013-2015. However, data from every single contributor are included in the set of bars on the far right-hand side of the graph for the sake of comparison.

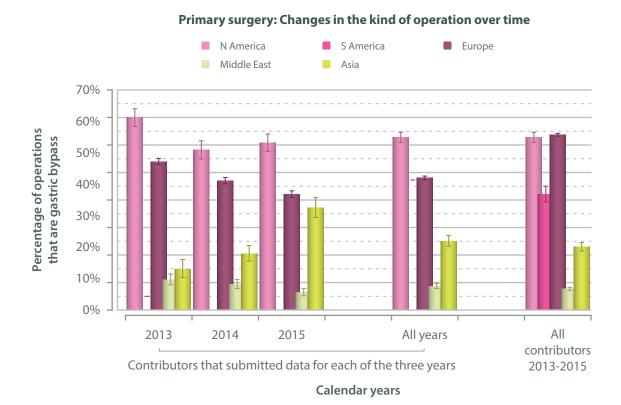
Contributors that provided data for only one or two of these calendar years were excluded from the time-series because their inclusion might have disproportionately skewed the results for a particular year, and what we are trying to demonstrate is that there have been some systematic changes in the kind of surgery that is provided for patients with severe and complex obesity.

In the European region, the rate of gastric bypass is very different in the *All years* group compared to the *All contributors* group in the chart, both of which represent data from the period 2013-2015. This shows the powerful effect on the calculated percentage caused by one or more contributors that submitted data for only on or two years.

The data for South America appear only in the *All contributors* section of the chart simply because none of the contributors from this region supplied data in 2013, 1024 and 2015.

It is plain to see that the rate of gastric bypass is going up in Asia, and yet declining in Europe and the Middle East. These changes in practice are a result of clinicians reflecting on information suggesting that one type of operation might be more beneficial for their patients than another kind of bariatric surgery.

There is as yet no clear consensus on the best kind of bariatric surgery.





#### **Operative approach**

The rapid expansion of bariatric surgery over the last 25 years has mirrored the development of laparoscopic techniques. The following table shows the prevalence of the laparoscopic approach for the different operations.

Almost 99% of all operations were performed laparoscopically, an achievement that could not have been forecast even 20 years ago.

Primary surgery in the calendar years 2013-2015: Operation and approach

				Approach		
		Laparoscopic	Endoscopic	Lap converted to open	Open	Laparoscopic rate
_	Gastric band	2,861	1	2	1	99.9%
atio	Gastric bypass	25,368	1	58	167	99.1%
Operation	Sleeve gastrectomy	20,968	3	33	75	99.5%
0	All	50,678	527	101	514	97.8%



#### **Outcomes**

#### **Post-operative stay**

This is the second international comparison of post-operative length-of-stay between the 3 common kinds of operation: gastric banding, gastric bypass and sleeve gastrectomy. As expected, the shortest length-of-stay was for gastric banding, followed by gastric bypass and then sleeve gastrectomy. Over 85% of band patients were discharged within 24 hours of their operation, 75% of bypass patients were discharged by day 2 and nearly 85% of sleeves were discharged by day 3. As is seen in the graphs on the next page, the timing of discharge may very much depend on the local healthcare environment.

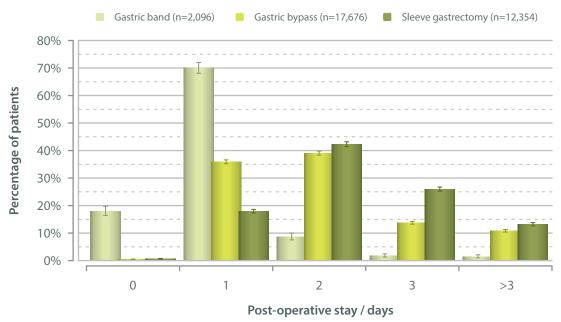
After gastric bypass, over 60% of the North American and Middle Eastern patients were discharged by day 1 whereas in South America 70% of patients were discharged on day 3. Asian patients tended to stay longer with 35% being discharged on day 3.

Similar to gastric bypass, over 55% of the North American sleeve gastrectomy patients were discharged on day 1. In contrast most Middle Eastern patients were discharged on days 2 or 3.

Primary surgery in the calendar years 2013-2015: post-operative stay and operation

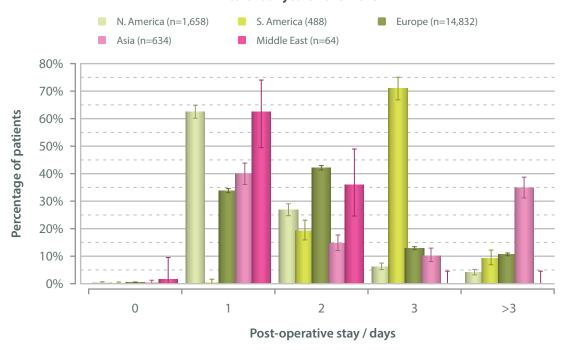
				Operation		
		Gastric band	Gastric bypass	Sleeve gastrectomy	Others	All
	0	377	80	75	378	910
stay	1	1,469	6,347	2,216	268	10,300
/ days	2	182	6,907	5,225	434	12,748
day	3	37	2,428	3,207	245	5,917
2	>3	31	1,914	1,631	746	4,322
	Unspecified	769	7,918	8,725	211	17,623
_	All	2,865	25,594	21,079	2,282	51,820

#### Primary surgery: Post-operative stay and operation; calendar years 2013-2015

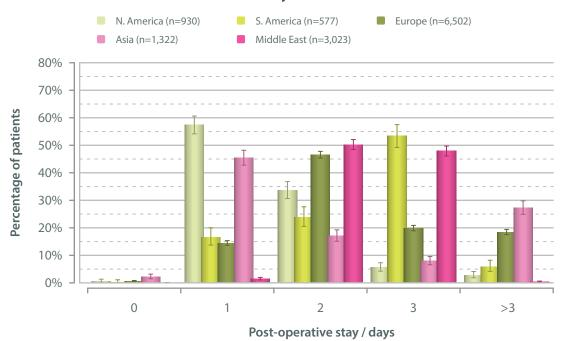




# Primary gastric bypass surgery: Post-operative stay and region; calendar years 2013-2015



# Primary sleeve gastrectomy: Post-operative stay and region; calendar years 2013-2015





## One-year weight loss

We present weight loss data here as % weight loss and % excess weight loss.

Percentage excess weight loss (%EWL) has been defined as:

initial weight (kg) - current weight (kg)  
initial weight (kg) - [ 25 (kg m
$$^{-2}$$
) × height $^{2}$  (m $^{2}$ ) ]

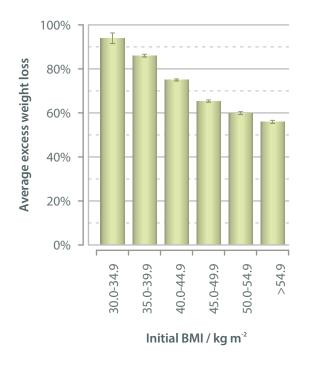
It calculates the post-operative weight loss compared to the patient's initial weight and an arbitrary weight (equivalent to a BMI of 25 kg m $^{-2}$ ). Numerically, this is exactly the same as percentage excess BMI loss (%EBMIL) when the arbitrary standard is set at a BMI of 25 kg m $^{-2}$ . Naturally, if the patient loses so much weight that their BMI drops below the arbitrary value of 25 kg m $^{-2}$  then their percentage excess weight loss will be greater than 100%.

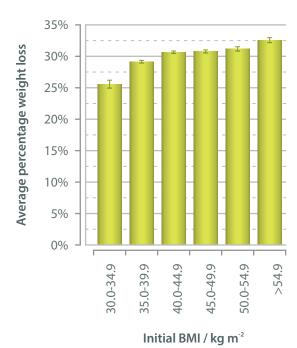
The data are combined for all primary operations.

Primary surgery in the calendar years 2009-2015: weight loss at one year

			Weight loss at one year after surgery							
		Excess weight loss / %		Percenta	age weight loss / %					
		Count	Average (95% CI)	Count	Average (95% CI)					
<b>.</b>	30.0-34.9	675	93.9 (91.5-96.3)	768	25.6 (24.9-26.2)					
Initial BMI / kg n	35.0-39.9	6,372	86.0 (85.4-86.6)	6,436	29.1 (28.9-29.4)					
	40.0-44.9	8,494	75.0 (74.5-75.4)	8,496	30.7 (30.5-30.8)					
	45.0-49.9	5,775	65.4 (64.9-65.9)	5,775	30.8 (30.5-31.0)					
	50.0-54.9	3,270	59.9 (59.3-60.6)	3,270	31.2 (30.8-31.5)					
	>54.9	2,496	55.9 (55.3-56.6)	2,496	32.6 (32.2-33.0)					

# Primary surgery: Weight loss one year after surgery according to initial BMI; calendar years 2009-2015

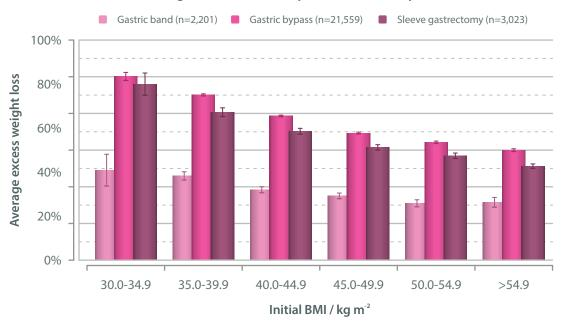




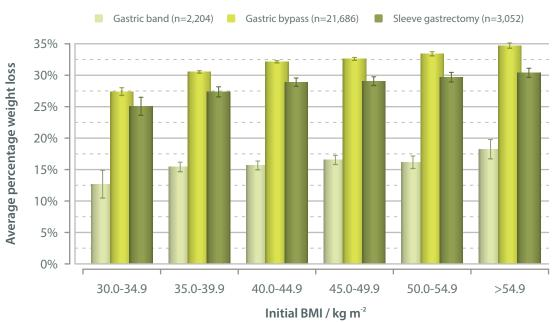


The graphs here show visually the differences between calculating % excess weight loss and % weight loss. A greater % excess weight loss (%EWL) is shown for a given amount of absolute weight lost if the patient's initial BMI is lower. Conversely patients with a greater initial BMI lose a greater percentage of their weight.

# Primary surgery: Excess weight loss one year after surgery according to initial BMI and operation; calendar years 2009-2015



# Primary surgery: Percentage weight loss one year after surgery according to initial BMI and operation; calendar years 2009-2015





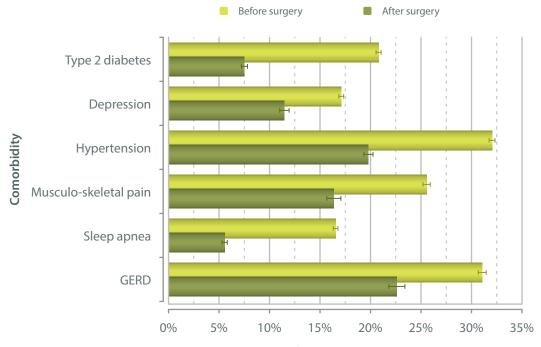
# Effect of surgery on obesity-related disease

In this iteration of the registry we have used the simplest data terms likely to be used by the majority of the contributors. We have not attempted to collect numbers of diabetes medications or HbA1c or treatment for other obesity-related disease. The categoric *yes* / *no* definitions still reveal highly significant improvements in disease one year after surgery in over 100,000 patients worldwide, even though the rate of recorded follow up is poor.

Primary surgery in the calendar years 2009-2015: comorbidity before and after surgery

		Como	rbidity p	rior to su	rgery	Comorbidity one year after surgery				
		o N	Yes	Unspecified	Rate	o Z	Yes	Unspecified	Rate	
	Type 2 diabetes	80,323	21,091	11,130	20.8%	27,527	2,236	82,781	7.5%	
Comorbidity	Depression	76,113	15,698	20,733	17.1%	16,278	2,108	94,158	11.5%	
	Hypertension	67,883	31,994	12,667	32.0%	23,914	5,901	82,729	19.8%	
	Musculo-skeletal pain	41,356	14,193	56,995	25.6%	9,066	1,773	101,705	16.4%	
	Sleep apnea	84,900	16,825	10,819	16.5%	28,012	1,646	82,886	5.5%	
	GERD	36,254	16,335	59,955	31.1%	8,247	2,408	101,889	22.6%	

# Primary surgery: Comorbidity status before surgery and one year after surgery; calendar years 2009-2015

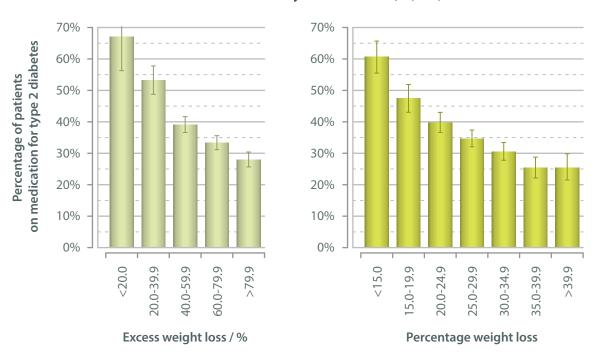


Percentage of patients with the comorbidity



Although the rate of recorded follow up at one year for the type 2 diabetes field is less than 30%, the graphs demonstrate that remission from type 2 diabetes at one year is highly dependent on the amount of weight loss. Before surgery 20.8% patients had type 2 diabetes, at one year the rate was 7.5%. It is expected that International agreement on the dataset will allow the rate of follow-up to improve in future iterations of the global registry.

# Primary surgery all for patients with type 2 diabetes pre-operatively: Medication for type 2 diabetes one year after surgery by weight loss at one year; calendar years 2009-2015 (25,884)



In this report we have not attempted to analyse improvement in diabetes according to operation type.



# **Contributor hospitals**



#### **Brazil**

Fabio Viegas Instituto de Cirurgia do Aparelho Digestivo e Obesidade, Rio de Janeiro



#### Canada

Hôpital du Sacré-Coeur de Montreal



#### Chile

Centro Clínico de la Obesidad, Santiago

Center for the Treatment of Obesity and Metabolic Diseases, Pontificia Universidad Católica de Chile, Santiago



#### China

The First Affiliated Hospital of Jinan University, Guangzhou



#### Colombia

Clínica la Colina, Bogotá



# **Czech Republic**

OB Klinika Mediczech, Prague



#### **France**

Centre Médico-Chirurgical du Mans, Pôle Santé Sud, Service de Chirurgie Viscérale, Le Mans Polyclinique, Lyon Nord-Rillieux



# **Germany**

Marienkrankenhaus Kassel Chirurgische Klinik, Kassel

Adipositaszentrum Nordhessen, Kassel



# **Hong Kong**

Prince of Wales Hospital, Shatin

United Christian Hospital, Kowloon



# India



# **Obesity Surgery Society of India**

Apollo Hospital, Kakinada Apollo Hospital, Chennai Apollo Spectra Hospital, Mumbai Asian Bariatrics, Ahmedabad Asian Institute of Gastroenterology, Hyderabad Aster CMI Hospital, Bangalore

A V Da Costa Hospital, Goa

Care Institute of Medical Sciences, Ahmedabad Columbia-Asia Hospitals, Yeshwantpura, Bangalore

Continental Hospital, Telengana Dhawna Hospital, Panchkula

Fortis Hospital, Vasantkuni, New Delhi

Gunasheela Surgical & Maternity Hospital, Bangalore

Hindija Healthcare Speciality, Mumbai

ILS Hospital, Kolkata

Jammu Hospital, Jalandhar Jeewan Mala Hospital, New Delhi Kirloskar Hospital, Hyderbad Kular Hospital, Ludhiana Max Super Speciality Hospital, Saket, New Delhi National Hospital, Mumbai Wockhardt Hospital, Mumbai Zen Hospital, Mumbai





#### Ireland

Bon Secours Hospital, Cork



#### Israel



# The Israel National Bariatric Surgery Registry

Assaf HaRofeh Medical Center, Assaf HaRofeh Hospital

Assuta Medical Center Bnei Zion Hospital Elisha Hospital

**Emek Medical Center** 

Hadassah Medical Center, Ein Kerem campus Hadassah Medical Center, Mount Scopus campus

Herzliya Medical Center

Ichilov Hospital, Tel Aviv Sourasky Medical Center

Kaplan Medical Center Laniado Hospital Meir Medical Center Mount Carmel Hospital

Rabin Medical Center- Hasharon Hospital Rabin Medical Center, Beilinson Hospital Rambam Health Care Campus, Rambam Hospital

Shaare Zedek Medical Center Soroka Medical Center St Joseph Hospital

The Baruch Padeh Medical Center, Poriya

The Barzilai Medical Center The Chaim Sheba Medical Center The Edith Wolfson Health Center

The EMMS Nazareth Hospital / Scottish Hospital / English

Hospital

The Hillel Yaffe Medical Center
The Holy Family Hospital in Nazareth
The Western Galilee Hospital in Nahariya

Ziv Medical Center



# Italy

Hospital San Giovanni Bosco, Naples



# Jordan

Gastrointestinal Bariatric & Metabolic Center, Jordan Hospital, Amman



# **Kingdom of Saudi Arabia**

King Saud University Hospital, Riyadh

New You Medical Center, Riyadh



# **Kuwait**

Al Amiri Hospital, Kuwait City



## Lithuania

Lithuanian University of Health Sciences Hospital, Kaunas



#### Mexico

Instituto Nacional de la Nutrición Salvador Zubirán, Mexico City Centro Médico ABC, Mexico City





#### **Netherlands**



# **Dutch Audit for Treatment of Obesity**

Albert Schweitzer Ziekenhuis Dordrecht
Bariatrisch Centrum Zuid West Nederland
Catharina Ziekenhuis Eindhoven
Maasstad Ziekenhuis Rotterdam
Máxima Medisch Centrum Eindhoven / Veldhoven
MC Zuiderzee Lelystad
MC Slotervaart Amsterdam
Medisch Centrum Leeuwarden
Nederlandse Obesitas Kliniek (NOK) Heerlen
Nederlandse Obesitas Kliniek (NOK) West

Onze Lieve Vrouwe Gasthuis (OLVG) Amsterdam Rijnstate Ziekenhuis Arnhem Rode Kruis Ziekenhuis Beverwijk Sint Franciscus Gasthuis Rotterdam St Antonius Ziekenhuis Nieuwegein TweeSteden Ziekenhuis Tilburg Waterlandziekenhuis Purmerend Ziekenhuis Groep Twente (ZGT) ZorgSaam Ziekenhuis Zeeuws-Vlaanderen



#### **Panama**

Hospital Punta Pacífica



#### Peru

Clinica de dia Avendaño, Lima



#### **Qatar**

Hamad General Hospital, Hamad Medical Corporation, Doha



#### Russia



# **Russian National Bariatric Surgery Registry**

AVA- Kazan

Clinic of Endoscopic & Minimal Invasive Surgery, Stavropol State Medical University

Clinic of Excess Weight and Diabetes, Moscow

Clinic UGMK Health, Ekaterinburg

LLC Medical Center, Medeor, Chelyabinsk

LLC SM Clinic, Kazan

Non-State Health Care Facility, Central Clinical Hospital № 2 JSC, Russian Railways Hospital, Moscow

Non-State Health Care Facility, Clinical Hospital, The Station Krasnodar of JSC, Russian Railways Hospital, Krasnodar

 $Non-State\ Health\ Care\ Facility,\ Clinical\ Hospital,\ The\ Station\ Mineral\ Water\ of\ JSC,\ Russian\ Railways\ Hospital$ 

Non-State Health Care Facility, The Station Khabarovsk-1 of JSC, Russian Railways Hospital, Khabarovsk

Non-State Health Care Facility, The Station Voronezh-1 of JSC, Russian Railways Hospital, Voronezh

Pavlov First Saint Petersburg State Medical University, St. Petersburg

Regional Clinical Hospital, Khanty-Mansiysk

Regional Clinical Hospital № 2, Krasnodar

Republic Clinical Hospital of First Aid, Grozny

Samara Regional Hospital

State Clinical Hospital, South Regional Medical Center of Federal Medical Biological Agency, Rostov-on-Don

State Clinical Hospital of First Aid № 2, Omsk

State Hospital of First Aid, Ufa

State Hospital № 5, Nizhny Novgorod

State Regional Clinical Hospital, Ryazan

The Center of Endosurgery and Lithotripsy (CELT), Moscow

The Federal State Budgetary Institute, The Nikiforov Russian Center of Emergency & Radiation Medicine, St. Petersburg Treatment & Rehabilitation Center of The Ministry of Health of the Russian Federation, Moscow





# **Spain**

Hospital de Torrevieja, Alicante

Hospital Clínico San Carlos, Complutense University Medical School, Universidad Complutense de Madrid



#### Sweden



# **Scandinavian Obesity Surgery Registry**

Aleris Motala Aleris Skåne

Axcess Medica Smirishamn Bariatric Center Skåne

Bariatric Center Sophiahemmet

Blekinge Hospital Borås Hospital

Capio St Göran Hospital Carlanderska Hospital Centrum för titthålskirurgi Danderyd Hospital Eksjö Hospital Ersta Hospital Falun Hospital Gävle Hospital

Hudiksvall Hospital Kalmar Hospital

Ljungby Hospital Lund University Hospital

Lycksele Hospital

Mora Hospital

Norrköping Hospital

Norrtälje Hospital Nyköping Hospital

Sahlgrenska University Hospital

Skövde Hospital Sunderbyn Hospital Sundsvall Hospital Södersjukhuset Hospital Södertälje Hospital Torsby Hospital Trollhättan Hospital

Uppsala University Hospital

Varbera Hospital Värnamo Hospital Västervik Hospital Västerås Hospital Västra Frölunda Hospital

Växjö Hospital

Örebro / Lindesberg University Hospital

Österlenkirurgi Simrishamn

Östersund Hospital



#### **Switzerland**

Hôpital du Chablais, Aigle



#### **Taiwan**

Min Sheng General Hospital, Taoyuan

Bariatric & Metabolic International Surgery Center E-Da Hospital, Kaohsiung City



# **Turkey**



# ULUSAL OBEZITE VERTITABANI Turkish National Obesity Database

Büyük Anadolu Hospital, Samsun Doruk Yıldırım Hospital, Bursa Firat University Faculty of Medicine, Elazig Ibn-i Sina Hospital, Osmaniye Medical Park Hospital, Samsun

Medilife Beylikduzu Hospital, Istanbul Metabolic Surgery Clinic, Istanbul Tekden Hospital, Denizli Tınaztepe Hospital, İzmir



# **United Arab Emirates**

Bariatric & Metabolic Institute Abu Dhabi, Sheikh Khalifa Medical City, Abu Dhabi





#### **United Kingdom**



# The UK National Bariatric Surgery Registy

Ashford Hospital, Middlesex

Ashtead Hospital

Berkshire Independent Hospital, Reading

BMI Albyn Hospital, Aberdeen

**BMI Bath Clinic** 

BMI Chelsfield Park Hospital, Orpington BMI Mount Alvernia Hospital, Guildford BMI Sarum Road Hospital, Winchester BMI The Alexandra Hospital, Manchester BMI The Clementine Churchill Hospital, Harrow

BMI The Droitwich Spa Hospital BMI The Hampshire Clinic, Basingstoke BMI The Harbour Hospital, Dorset BMI The London Independent Hospital BMI The Meridien Hospital, Coventry BMI The Park Hospital, Nottingham

BMI The Princess Margaret Hospital, Windsor BMI The Priory Hospital, Birmingham BMI The Ridgeway Hospital, Swindon BMI The Runnymede Hospital, Chertsey BMI The Shelburne Hospital, High Wycombe BMI The South Cheshire Private Hospital, Leighton

BMI Thornbury Hospital, Sheffield

Bradford Royal Infirmary Castle Hill Hospital, Cottingham

Chelsea & Westminster Hospital, London

Cheltenham General Hospital Churchill Hospital, Oxford Circle Bath Hospital

Claremont Hospital, Sheffield Countess of Chester Hospital Cromwelll Hospital, London Darlington Memorial Hospital Derriford Hospital, Plymouth

Dewsbury & District Hospital, West Yorkshire

Dolan Park Hospital, Bromsgrove Doncaster Royal Infirmary Duchy Hospital, Truro

Gloucestershire Royal Hospital, Gloucester

Heartlands Hospital, Birmingham Hexham General Hospital Holly House Hospital, Essex

Homerton University Hospital, London Hospital of St John and St Elizabeth, London

Huddersfield Royal Infirmary King's College Hospital, London Lanarkshire University Hospital Leicester General Hospital London Bridge Hospital, London Luton & Dunstable University Hospital

Maidstone Hospital, Kent

Manchester Royal Infirmary

McIndoe Surgical Centre, East Grinstead

Morriston Hospital, Swansea Musgrove Park Hospital, Taunton Ninewells Hospital, Dundee

Norfolk & Norwich University Hospital Northern General Hospital, Sheffield

North Tyneside General Hospital, North Shields

Nuffield Health Bournemouth Hospital Nuffield Health Brentwood Hospital Nuffield Health Bristol Hospital Nuffield Health Cheltenham Hospital Nuffield Health Derby Hospital Nuffield Health Glasgow Hospital Nuffield Health Guildford Hospital Nuffield Health Leeds Hospital

Nuffield Health Newcastle-upon-Tyne Hospital Nuffield Health North Staffordshire Hospital

Nuffield Health Plymouth Hospital Nuffield Health Shrewsbury Hospital Nuffield Health Taunton Hospital

Nuffield Health The Grosvenor Hospital, Chester

Nuffield Health Warwickshire Hospital Nuffield Heath The Manor Hospital, Oxford

Nuffield Health Hospital York Orpington Treatment Centre Parkside Hospital, London Poole Hospital, Dorset

Princess Royal Hospital, Telford

Princess Royal University Hospital, Orpington Queen Alexandra Hospital, Portsmouth

Queen's Hospital Romford

Ramsay Mount Stuart Hospital, Torquay Ramsey Winfield Hospital, Gloucestershire

Rivers Hospital, Sawbridgeworth Royal Berkshire Hospital, Reading Royal Bournemouth General Hospital

Royal Cornwall Hospital, Truro Royal Derby Hospital

Royal Infirmary of Edinburgh Royal Shrewsbury Hospital Salford Royal Hospital Salisbury District Hospital Southampton General Hospital

Southmead Hospital, Bristol Spingfield Hospital, Chelmsford Spire Bushey Hospital, Watford Spire Dunedin Hospital, Reading Spire Elland Hospital, West Yorkshire

Spire Fylde Coast Hospital, Blackpool





# **United Kingdom continued...**

Spire Gatwick Park Hospital, Horley

Spire Harpenden Hospital

Spire Healthcare

Spire Hull & East Riding Hospital, Anlaby

Spire Leeds Hospital

Spire Little Aston Hospital, Sutton Coldfield

Spire Manchester Hospital

Spire Murrayfield Hospital, Edinburgh

Spire Murrayfield Hospital Wirral

Spire Norwich Hospital

Spire Parkway Hospital, Solihull

Spire Portsmouth Hospital

Spire Regency Hospital, Macclesfield

Spire Roding Hospital, Redbridge

Spire Southampton Hospital

Spire South Bank Hospital, Worcester

Spire Thames Valley Hospital, Slough

Spire Washington Hospital, Tyne & Wear

Spire Yale Hospital, Wrexham

St Anthony's Hospital, London St George's Hospital, London

St James's University Hospital, Leeds

St Mary's Hospital, London

Stobhill Hospital, Glasgow St Peter's Hospital, Chertsey

St Richard's Hospital, Chichester

St Thomas's Hospital, London Sunderland Royal Hospital

The James Cook University Hospital, Middlesbrough

The London Clinic

The Princess Grace Hospital, London

The Yorkshire Clinic, Bingley

University College Hospital London

University Hospital Ayr

University Hospital Aintree

University Hospital Coventry

University Hospital Crosshouse, Kilmarnock

University Hospital Lewisham

University Hospital of North Staffordshire

University Hospital of North Tees, Stockton-on-Tees

Walsall Manor Hospital

Wansbeck Hospital

Whittington Hospital, London

Worcestershire Royal Hospital

York Hospital

Yorkshire Surgicentre, Rotherham



## **United States of America**

Fresno Heart & Surgical Hospital, California



# **Database form**

International Federation for the Surgery of Obesity and Metabolic Disorders  IFSO Global Registry  Baseline section; Page 1; Version 2.2 (1 Nov 2015)								
Basic demographic data								
All baseline data refer to the condition of the patient at the time of surgery, unless otherwise specified.								
Unique patient identifier								
Baseline data								
	Basic	c patient deta	ils					
Date of birth			dd/mm/yyyy					
Gender	0	Male Female		0	Unknown			
Height			cm					
Weight on entry to the weight-loss program			kg					
Funding category	0	Publicly funde Self-pay	ed	0	Private insurer			
	Com	orbidities						
Type 2 diabetes on medication		No		0	Yes			
Diabetes medication type	0	Oral therapy		0	Insulin			
Hypertension on medication	0	No		0	Yes			
Depression on medication	0	No		0	Yes			
Increased risk of DVT or PE	0	No		0	Yes			
Musculo-skeletal pain on medication	0	No		0	Yes			
Confirmed sleep apnea		No			Yes			
Dyslipidemia on medication		No			Yes			
GERD	O	No		0	Yes			
Powered by					1500			



Unique patient identifier Date of operation  Surgery  Date of operation  Meight at surgery  Has the patient had bariatric surgery before Operative approach  Type of operation  Type of bypass  Details of other procedure  Details of other procedure  Leak within 30 days of surgery  Unique patient identifier  Add/mm/yyyy  Add/mm/piyyi	
Surgery  Date of operation  Date of operation  Date of operation  One of operation  Weight at surgery  Ras the patient had a prior gastric balloon  Operative approach  Details of other procedure  Date of operation  One of the patient had bariatric surgery before  Operative approach  Castric band Castric bypass Castric bypass Castric bypass Castric band Castric bypass Castric byp	
Date of operation  Has the patient had a prior gastric balloon Weight at surgery  Has the patient had bariatric surgery before Operative approach Type of operation Type of operation Type of bypass Operative	
Date of operation  Has the patient had a prior gastric balloon  Weight at surgery  Has the patient had bariatric surgery before  Operative approach  Laparoscopic  Lap converted to open  Type of operation  Gastric band  Gastric bypass  Sleeve gastrectomy  Duodenal switch with sleeve  Sleeve gastrectomy  Duodenal switch  Other  Type of bypass  Details of other procedure  Gastric plication  Single anastomosis  Details of other procedure  Outcomes	
Has the patient had a prior gastric balloon  Weight at surgery  Has the patient had bariatric surgery before  Operative approach  Caparoscopic Cap converted to open  Type of operation  Gastric band Gastric bypass Sleeve gastrectomy Duodenal switch  Type of bypass  Roux-en-Y Single anastomosis  Details of other procedure  Gastric plication Single anastomosis duodenal-ileal surgery Vertical banded gastroplasty Other  Outcomes	
Weight at surgery  Has the patient had bariatric surgery before  Operative approach  Caproscopic Capronverted to open  Type of operation  Gastric band Gastric bypass Sleeve gastrectomy Duodenal switch Other  Type of bypass  Roux-en-Y Single anastomosis  Details of other procedure  Gastric plication Single anastomosis duodenal-ileal surgery Vertical banded gastroplasty Other  Outcomes	
Has the patient had bariatric surgery before  Operative approach  Cap converted to open  Open  Type of operation  Gastric band Gastric bypass Sleeve gastrectomy Duodenal switch Other  Type of bypass  Roux-en-Y Single anastomosis  Details of other procedure  Gastric plication Single anastomosis duodenal-ileal surgery Vertical banded gastroplasty Other  Outcomes	
Operative approach  Laparoscopic  Lap converted to open  Open  Type of operation  Gastric band  Gastric bypass  Duodenal switch with sleer  Sleeve gastrectomy  Duodenal switch  Other  Type of bypass  Roux-en-Y  Single anastomosis  Gastric plication  Single anastomosis duodenal-ileal surgery  Vertical banded gastroplasty  Other  Outcomes	
Castric band Gastric bypass Duodenal switch with sleer Sleeve gastrectomy Duodenal switch Other  Type of bypass  Roux-en-Y Single anastomosis  Gastric plication Single anastomosis duodenal-ileal surgery Vertical banded gastroplasty Other  Outcomes	
Gastric bypass Duodenal switch with sleet Sleeve gastrectomy Bilio-pancreatic diversion Duodenal switch Other  Type of bypass Roux-en-Y Single anastomosis Banded gastric bypass  Details of other procedure Gastric plication Single anastomosis duodenal-ileal surgery Vertical banded gastroplasty Other  Outcomes	
O Single anastomosis O Banded gastric bypass  Details of other procedure O Gastric plication Single anastomosis duodenal-ileal surgery Vertical banded gastroplasty Other  Outcomes	ve
<ul> <li>Single anastomosis duodenal-ileal surgery</li> <li>Vertical banded gastroplasty</li> <li>Other</li> </ul> Outcomes	
Leak within 30 days of surgery O No O Yes	
, , ,	
Bleeding within 30 days of surgery O No O Yes	
Obstruction within 30 days of surgery O No O Yes	
Re-operation for complications O No within 30 days of surgery Yes	
Patient status at discharge O Alive O Deceased	
Date of discharge or death dd/mm/yyyy	



International Federation for the Surgery of Obesity and Metabolic Disorders  IFSO Global Registry  Follow up section; Page 3; Version 2.2 (1 Nov 2015)							
Unique patient identifier							
Date of follow up			dd/mm/yyyy				
	Follo	ow up					
Weight at follow up			kg				
Type 2 diabetes on medication	0	No		0	Yes		
Diabetes medication type	0	Oral therapy		0	Insulin		
Hypertension on medication	0	No		0	Yes		
Depression on medication	0	No		0	Yes		
Musculo-skeletal pain on medication	0	No		0	Yes		
Confirmed sleep apnea	0	No		0	Yes		
Dyslipidemia on medication	0	No		0	Yes		
GERD	0	No		0	Yes		
Clinical evidence of malnutrition	0	No		0	Yes		
Patient status	0	Alive		0	Deceased		





# The Second IFSO Global Registry Report 2016

This is the second international analysis of outcomes from bariatric (obesity) and metabolic surgery, gathered under the auspices of IFSO (the International Federation for the Surgery of Obesity and Metabolic Disorders).

The epidemic of obesity can no longer be ignored. Once perceived as penance for the sins of economically developed countries, it has attacked poorer, less advanced cultures with the same level of aggression. Treatment of this disease is surprisingly difficult given the obvious, naive answer: eat less, exercise more. Despite evidence for the futility of this dictum and for the effectiveness of our surgical interventions, universal acceptance of surgical treatment has been elusive. Perhaps understandable, as we, ourselves, have incomplete evidence as to the patho-physiology of our interventions or precise long-term outcomes - and even less insight as to which operations will give the best performance in a given patient. The IFSO Global Registry is an important step towards providing improved information on which are the best treatments. Every surgeon who performs a bariatric / metabolic procedure should consider participation a mandatory part of this specialty.

# Kelvin Higa

The Second IFSO Global Registry Report 2016 is the beginning of a process of continuous data collection in the field of bariatric surgery, the surgery of obesity, from all over the world. In the future more and more national data registries will be established and included in the global database. Independent from national characteristics, the fundamental effect of bariatric surgery on weight and weight-related diseases can be demonstrated. Bariatric surgery is the most powerful treatment for the chronic disease of obesity. Therefore, this document should be read widely by decision makers in health systems worldwide. It gives readers, including policy-makers, politicians, public health specialists and journalists, a vital snapshot of obesity surgery treatment internationally and progress towards health and well-being for all.

#### **Rudolf Weiner**

The (WHO) data indicate a global, inexorable increase in the number of people with obesity and severe obesity, especially in the female population, between 1975 and 2014. Bariatric-metabolic surgery is one of the few highly effective tools to manage this growing burden of chronic disease. It is important that we understand the delivery of bariatric-metabolic surgery on a global basis and the IFSO international registry provides a vital component in monitoring the response to this epidemic.

**John Dixon** 



**Dendrite Clinical Systems** 

Dr Peter K H Walton
Managing Director
The Hub, Station Road
Henley-on-Thames
Oxfordshire RG9 1AY
United Kingdom

phone +44 (0) 1491 411 288

fax +44 (0) 1491 411 377

-mail **ifsoregistry@e-dendrite.com** 

www.e-dendrite.com